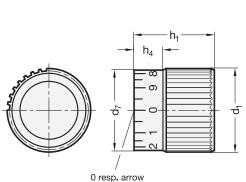
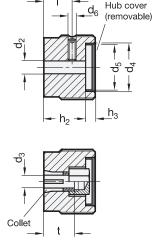
# GN 726.1


**Control Knobs** Aluminum





opposite grub screw





V	2		2										
d <sub>1</sub>	<b>d</b> <sub>2</sub> H8 Bore		d <sub>3</sub> Collet	<b>d</b> <sub>4</sub>	<b>d</b> <sub>5</sub>	<b>d</b> <sub>6</sub>	<b>d</b> <sub>7</sub>	h <sub>1</sub>	h <sub>2</sub>	h <sub>3</sub>	h <sub>4</sub>	Length I	t
22	B 5	-	-	16	14	M 4	20	22	16	4,3	8	12,5	-
27	B 6	-	Z 6	20	18	M 4	25	26	20	4,3	9	14	14
34	B 6	B 8	Z 8	25	23	M 5	32	30	24	4,2	10	15	17
42	B 8	B 10	Z 10	32	30	M 5	40	34	28	4	11	16	20

## Specification

#### Knob

Aluminum

- · Anodized, black
- Arrow for type A
- White, laser-engraved
- Scale for type S
- White, laser-engraved

### Cover

Plastic, light gray

Collet / Hex nut

Brass

Grub screw DIN 916

Stainless steel with internal hex and serrated point

RoHS

#### On request

 Special graduations (see "How to Order - Graduations") The light gray cover of the control knobs GN 726.1 shrouds the fixing components as well as the shaft end. The cover also lends itself for a logo or other symbols.

The collet version permits a simple adjustment of the types with scale or arrow.

Scale and arrow on the control knobs are indelibly marked and easily legible since the engraved "aluminum colored" numbers contrast with the black anodized surface.

Besides the standard scale (type S) the control knobs can be supplied with any type of graduation.

Regarding design, numbering run, numbering position and numbering sequence of the scale please see the layout for scale knobs on the order sheet "How to Order Graduations".

see also	Page		
GN 626 Control Knobs (Plastic)			QVX
GN 726.2 Control Knobs (Aluminium, w	QVX		
Technical Information			
How to order - Graduations	QVX		
ISO Fundamental Tolerances	QVX		
Accessory			
GN 826 Clamping Elements (for Adjusta	QVX		
How to order	1	d <sub>1</sub>	
	2	d <sub>2</sub> (d <sub>3</sub> )	

3 Type

4

Ident. no.



G

1

GN 726.1-42-B10-A-1