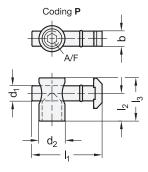
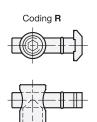
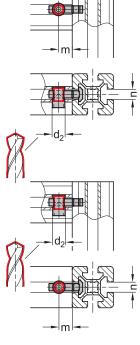
Assembly / profile machining



3.1







3-0)	o S
Б	ෆ ෆ
<ul> <li><b>Type</b></li> <li>A Asymmetrical mounting stud</li> </ul>	
3 Coding	<u>т</u>
<ul><li>P Parallel T-nut</li><li>R Right-angle T-nut</li></ul>	
	ິດ.

## 1 5

n	Bundle Pieces	b	d <sub>1</sub>	<b>d</b> <sub>2</sub>	I <sub>1</sub> ≈	l <sub>2</sub> ≈	I <sub>3</sub>	m	A/F	Tightening torque in Nm
8	4	8	6,8	11	33	14,2	20	18	4	12
10	4	10	9,8	17	45,5	18,4	28	22,5	6	25

Specification	4
Steel	sz
Zinc plated, blue passivated	
RoHS	

Quick release connectors GN 25b fasten aluminum profiles together at right angles. Only one profile has to be machined.

The connection can be freely positioned and slid along the slot. The internal hex used for clamping is situated for especially easy access.

If panels are used, they must be suitably pocketed depending on the type, coding and installation orientation.

Quick release connectors are supplied in bundles. The table shows the quantity included in each bundle.

see also	Page	
GN 10b Aluminum Profiles (Profile Type Light)	QVX g	ž.
GN 10b Aluminum Profiles (Profile Type Heavy)	QVX	

**Technical Information** 

Assembly Instructions / Profile Machining

QVX O

1

- N.	ø

3.6

3.7

လ က

How to order		n	
<b>₹</b> 2 5 5 GN 25b-10-A-P-SZ-4	2	Туре	
	3	Coding	G
	4	Material / Finish	10
	5	Bundle	